How to find a Permit

Facilities maintains records of the following permits:

- 1) Dig and Blind Penetration Permits
- 2) Work Permits
- 3) Hot Work Permits

They can be located for different buildings for selected period of time as follow:

Dig and Blind Penetration Permits

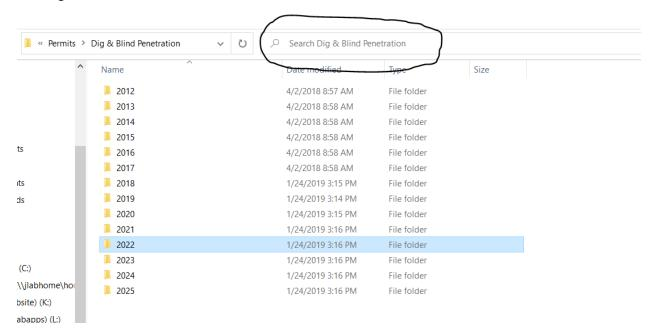
These permits are found on the M:drive at:

M: Facilities/Master Documents/Permits/Dig and Blind Penetration.

The search can be done for any building for a particular year or for all years starting from FY 2012 to the present.

Go to the search box in the upper right corner called "Search Dig & Blind Penetration" and enter the building number using a "B" then the building number (like B12 for CEBAF Center)

The system will search the permit folders for the selected building and displayed each permit for that building on the screen.

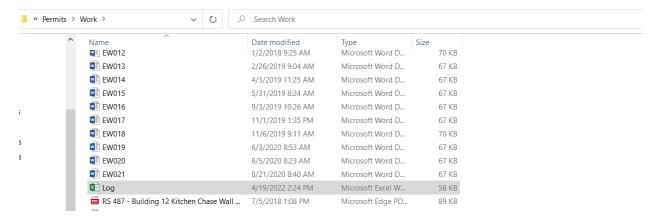


Work Permits

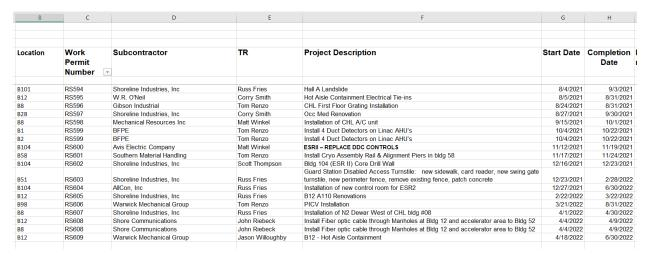
These permits are found on the M:drive at:

M: Facilities/Master Documents/Permits/Work.

Open up the excel file named "Log"



and sort the on columns B and G. Column B to obtain building locations and column G for the time frame of the permit. Use column C "Work Permit Number" to find the work permit number you are looking for. All permits are found in the same folder and saved by the permit number.



For Hot Work Permits

Contact Tim Minga at 757 269-7310 Office, 757 371-1687 Cell or email at Minga@jlab.org